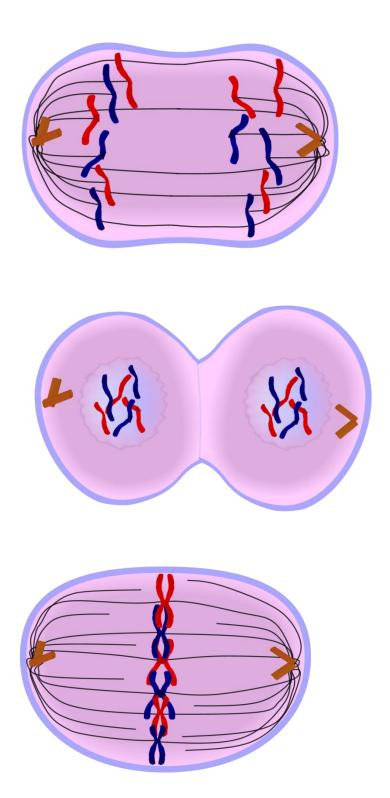
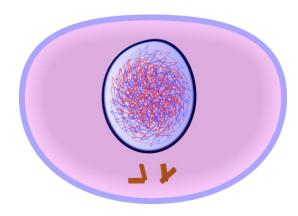
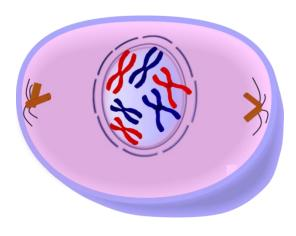
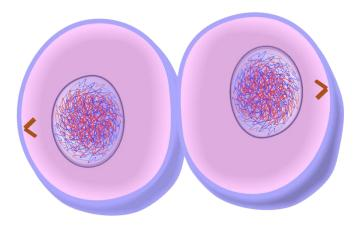
## Mitosis Cut Out and Paste Activity









## Cell Division (Mitosis) Assignment

## **Directons:**

- 1. Cut the phases/stages of cell division and paste in the right column of the table in the correct order.
- 2. Label each stage and/or phase on the left column that matches the picture.
- 3. Write a definition (short explanation) that explains what is occurring in each picture for each stage/phase of cell division.

Stage 1:	
Definition:	
Stage 2: Mitosis	
Phase:	
Definition:	
Stage 2: Mitosis	
Phase:	
Definition	
Definition	

Stage 2:	
Phase: Anaphase	
Definition:	
Stage 2:	
Phase	
Phase:	
Definition:	
Stage 3:	
stage 5	
Definition:	

Additional Direction: On the metaphase picture, label a chromosome, centriole, spindle fiber, and centromere.